



TUFFRO TFDS-45 IRON BUFFER 3 FOLD BALL BEARING DRAWER SLIDE



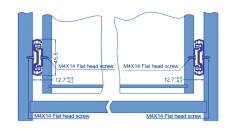


TECHNICAL DETAILS

WIDTH : 45 MM
LENGTH : 250MM-600MM

MATERIAL THICKNESS : 1MM X 1MM X 1MM
LOAD CAPACITY : 25 KG
CYCLING : 50000

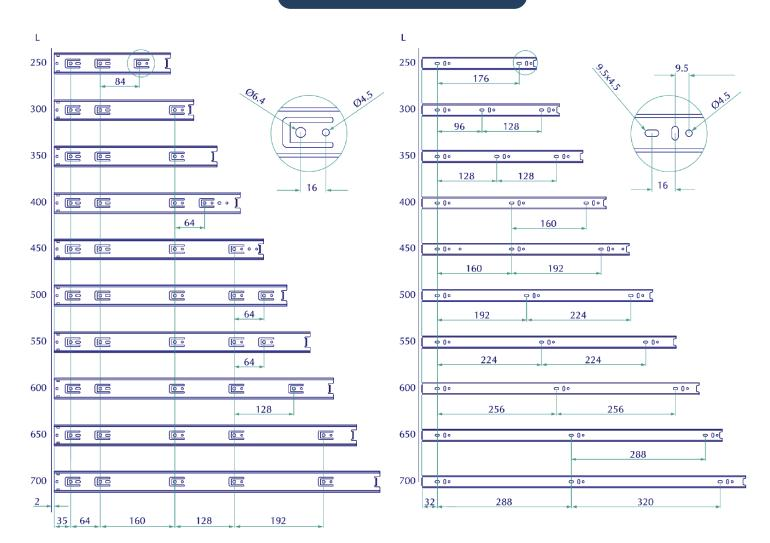
| INSTALATION | SIDE MOUNT | |
|---------------|-------------------------|--|
| FINISH | STAINLESS STEEL | |
| MAIN MATERIAL | HIGHLY REFINED POLISHED | |



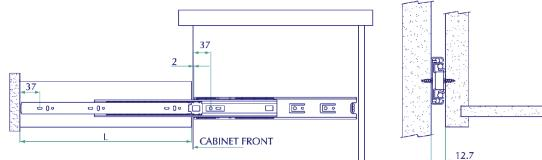
| Model Number | Description | Size(mm) |
|--------------|---|----------|
| TFDS-45-10 | Drawer Slide -45mm full Extension soft closing ball bearing slide 1.0x1.0x1.0 load capacity= 20-25 kg | 250 |
| TFDS-45-12 | Drawer Slide -45mm full Extension soft closing ball bearing slide 1.0x1.0x1.0 load capacity= 20-25 kg | 300 |
| TFDS-45-14 | Drawer Slide -45mm full Extension soft closing ball bearing slide 1.0x1.0x1.0 load capacity= 20-25 kg | 350 |
| TFDS-45-16 | Drawer Slide -45mm full Extension soft closing ball bearing slide 1.0x1.0x1.0 load capacity= 20-25 kg | 400 |
| TFDS-45-18 | Drawer Slide -45mm full Extension soft closing ball bearing slide 1.0x1.0x1.0 load capacity= 20-25 kg | 450 |
| TFDS-45-20 | Drawer Slide -45mm full Extension soft closing ball bearing slide 1.0x1.0x1.0 load capacity= 20-25 kg | 500 |
| TFDS-45-22 | Drawer Slide -45mm full Extension soft closing ball bearing slide 1.0x1.0x1.0 load capacity= 20-25 kg | 550 |
| TFDS-45-24 | Drawer Slide -45mm full Extension soft closing ball bearing slide 1.0x1.0x1.0 load capacity= 20-25 kg | 600 |



SLIDE FIXING DIAMENTIONS



Drawer mounting & dimensions





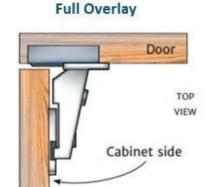


TFCH105-2D HYDRAULIC SOFT CLOSING HINGE, CLIP ON

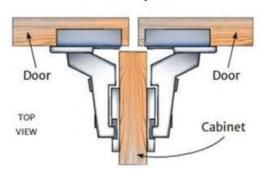




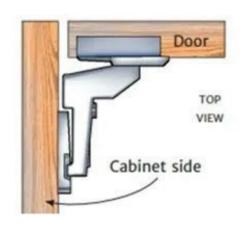




Half Overlay Cabinet



Inset Cabinet



SGS Certified
 Stable quality with good SS Material
 Double nickel plating, Salt spray Test: 48 Hrs.
 3 way Adjustment for Easy installation
 Heat treated screw for longer service life, closing time 30,000
 Various Weights(103gram-118gram) caps available

| Opening Angle | :110 degree |
|--------------------|---------------------|
| Material | : Stainless steel |
| Dia of hinge cup | : 35 mm |
| Depth of hinge cup | : 11.3 |
| Net weight | : 105 g |
| Fixing Plate | : 4 Whole available |



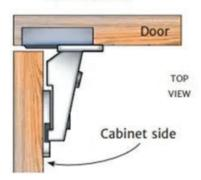
TFCH106-35MM 3D HYDRAULIC SOFT CLOSING HINGE, CLIP ON



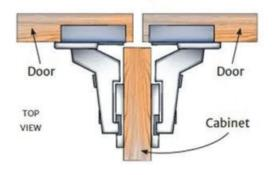




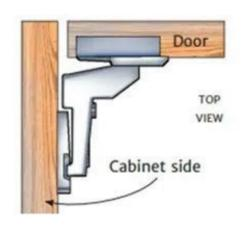




Half Overlay Cabinet



Inset Cabinet



| • | SGS Certified |
|---|---|
| • | Stable quality with good SS Material |
| • | Double nickel plating, Salt spray Test: 48 Hrs. |
| • | 3 way Adjustment for Easy installation |
| • | Heat treated screw for longer service life, closing time 30,000 |
| - | Various Weights(103gram-118gram) caps available |

| Opening Angle | : 110 degree |
|--------------------|---------------------|
| Material | : Stainless steel |
| Dia of hinge cup | : 35 mm |
| Depth of hinge cup | : 11.3 |
| Net weight | : 115 g |
| Fixing Plate | : 4 Whole available |

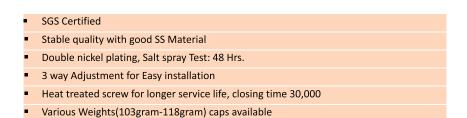


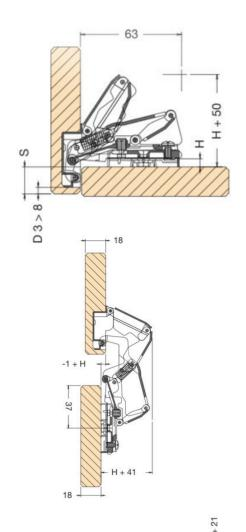
TFCH165-HYDRAULIC 165 DEGREE HINGE SOFT CLOSING HINGE, CLIP ON

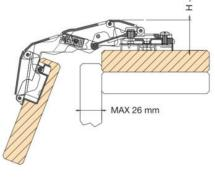










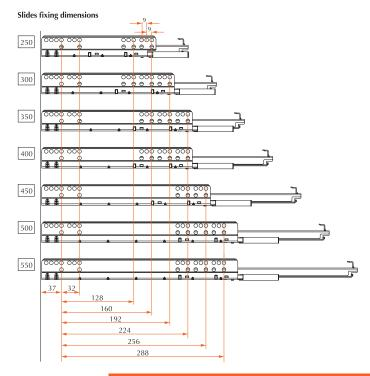


| Opening degree | : 165 |
|-------------------------|---------------------|
| Diameter of Hinge cup | : 0.35 |
| Depth of Hinge | : 11.3mm |
| Range of door thickness | s : 14-25mm |
| Material | : Cold rolled steel |
| Net weight | : 170 g |
| Fixing Plate | : 4 Whole available |



TFU3D-SC- UNDER MOUNT SLIDE FULL EXTENSION SOFT CLOSING





Length : 250-600mm

Maximum Load : 35kg

Material :Cold rolled steel

Surface treatment : SS plated

Material Thickness :1.8" 1.4" 10

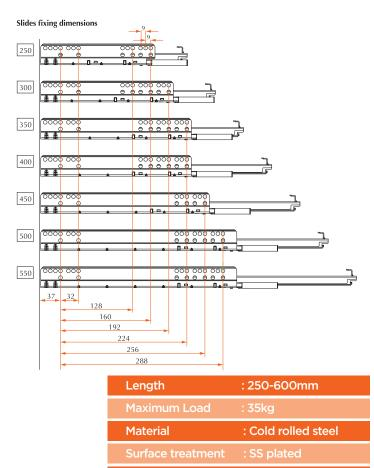
Lock :3D lockinga

| Model Number | Description | Size(mm) |
|--------------|---|----------|
| TFU3D-SC-14 | Under Mount Drawer Slide - Full Extension Soft closing with 3D Lock,1.8"1.4"10 load capacity=30-35 kg | 350 |
| TFU3D-SC-16 | Under Mount Drawer Slide - Full Extension Soft closing with 3D Lock,1.8"1.4"10 load capacity=30-35 kg | 400 |
| TFU3D-SC-18 | Under Mount Drawer Slide - Full Extension Soft closing with 3D Lock,1.8"1.4"10 load capacity=30-35 kg | 450 |
| TFU3D-SC-20 | Under Mount Drawer Slide - Full Extension Soft closing with 3D Lock,1.8"1.4"10 load capacity=30-35 kg | 500 |
| TFU3D-SC-22 | Under Mount Drawer Slide - Full Extension Soft closing with 3D Lock,1.8"1.4"10 load capacity=30-35 kg | 550 |
| TFU3D-SC-24 | Under Mount Drawer Slide - Full Extension Soft closing with 3D Lock,1.8"1.4"10 load capacity=30-35 kg | 600 |



TFU3D-PO- UNDER MOUNT SLIDE FULL EXTENSION PUSH TO OPEN





Material Thickness

: 1.8" 1.4" 10

| Model Number | Description | Size(mm) |
|--------------|---|----------|
| TFU3D-PO-14 | Under Mount Drawer Slide - Full Extension Push to open with 3D Lock,1.8"1.4"10 load capacity=30-35 kg | 350 |
| TFU3D-PO-16 | Under Mount Drawer Slide - Full Extension Push to open with 3D Lock,1.8"1.4"10 load capacity=30-35 kg | 400 |
| TFU3D-PO-18 | Under Mount Drawer Slide - Full Extension Push to open with 3D Lock,1.8"1.4"10 load capacity=30-35 kg | 450 |
| TFU3D-PO-20 | Under Mount Drawer Slide - Full Extension Push to open with 3D Lock,1.8"1.4"10 load capacity=30-35 kg | 500 |
| TFU3D-PO-22 | Under Mount Drawer Slide - Full Extension Push to open with 3D Lock,1.8"1.4"10 load capacity=30-35 kg | 550 |
| TFU3D-PO-24 | Under Mount Drawer Slide - Full Extension Push to open with 3D Lock,1.8"1.4"10 load capacity=30-35 kg | 600 |